

August 26, 2024

Exhibit 1: PL Universe

Companies	Rating	CMP (Rs)	TP (Rs)
Astral Ltd.	HOLD	1,946	2,225
Century Plyboard (I)	HOLD	755	714
Cera Sanitaryware	HOLD	9,741	9,872
Finolex Industries	HOLD	288	321
Greenpanel Industries	Acc	382	390
Kajaria Ceramics	HOLD	1,343	1,488
Supreme Industries	HOLD	5,506	6,069

Source: PL Acc=Accumulate

Building Materials

Event Update

ADD (China/Korea) on CPVC resin continued...

Directorate General of Trade Remedies (DGTR) recommended the continuation of the Anti-dumping duty (ADD) on import of CPVC resin from China & Korea on 25th May'2024. As the previous ADD was set to expire on 25th Aug'2024, the Ministry of Commerce & Industry has extended the ADD for an additional five years. The duty rates have been set in the range of USD 593 to USD 792 per MT for CPVC resin and compound imported from the China PR and Korea RP. However, the duty would be levied now based on country of origin (which was not there earlier).

The extension of ADD on CPVC resin imports from China and Korea is expected to an increase in CPVC prices by Rs 35-40 per kg. We believe this development is beneficial for leading players in the CPVC sector who can pass on the higher costs while maintaining their market share. We have observed a significant reduction in the value of CPVC resin imports from China and Korea, dropping from 31% and 10% of total CPVC resin imports in FY23 to 14% and 5% in FY24, respectively. Additionally, imports from China further declined to 10% during April-June 2024. Major imports of CPVC resin are now predominantly coming from Thailand (31%) and Japan (24%) in FY24. As a result, we anticipate that this change will have a limited impact on the sector.

The domestic PVC resin prices are on a downward trend, decreasing by Rs 12.5 per kg to Rs 79.9 per kg in Q2FY24. We believe that the rising prices of CPVC resin, combined with the reduction in PVC resin prices, will widen the price gap between PVC and CPVC pipes. This differential is expected to benefit the PVC piping sector overall.

CPVC resin prices – ADD extension

The CPVC resin import realisation has been range bound over Aug-23 to Jun-24 e.g. average realisation of Rs 163/Kg. With the extension of ADD, CPVC prices are expected to rise by Rs 35-40/kg. Organized domestic pipe manufacturers like Astral, Supreme Industries, Prince Pipe, and Finolex Industries likely to benefit over unorganized manufacturers, who dependent on cheaper imports from China and Korea. However, lower import from these two countries, likely impact would be lower on sector dynamics. The ADD is likely to benefit the domestic CPVC resin manufacturers (DCW, Lubrizol, Epigral, etc).

PVC resin prices – downward trend

PVC resin prices increased by Rs 14.2 per kg in Q1FY25, which was anticipated to benefit companies through inventory gains. However, due to competitive pricing pressures, there was no significant impact on companies' financials. In Q2FY25, PVC resin prices reversed, decreasing by Rs 12.5 per kg to Rs 79.9 per kg. We believe that the combination of rising CPVC resin prices and falling PVC resin prices will widen the price gap between PVC and CPVC pipes, which is expected to benefit the PVC piping in sector.

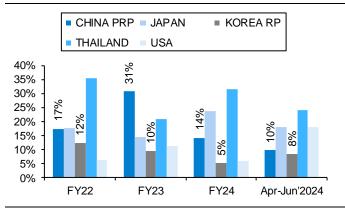
Praveen Sahay

praveensahay@plindia.com | 91-22-66322369

Rahul Shah

rahulshah@plindia.com | 91-22-66322274

Exhibit 2: CPVC resin India import share (value terms)



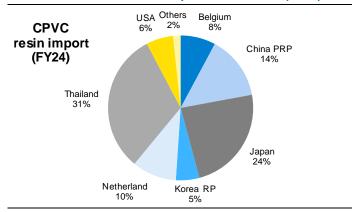
Source: Ministry of Commerce and Industry, PL

Exhibit 4: CPVC resin domestic capacity

Producer	Capacity (MT)	Investment (Rs bn)	Status
DCW Limited	10,000	3.0	Started
Epigral Limited	30,000	2.0	Started
DCW Limited	10,000	1.5	Expected production in Q4 of 2023-24
Epigral Limited	45,000	3.0	Expected production in Q4 of 2023-24
Lubrizol	1,00,000	12.0	Plant construction started
DCW Limited	20,000	1.5	Environmental Clearance pending
Total	2,15,000	> 24.0	

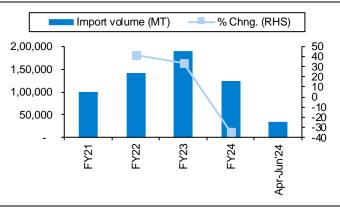
Source: DGTR, PL

Exhibit 3: CPVC resin India import in value term (FY24)



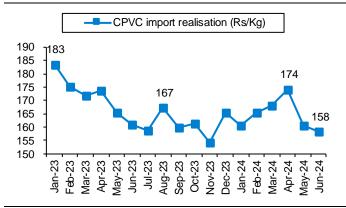
Source: Ministry of Commerce and Industry, PL

Exhibit 5: CPVC resin total import volume



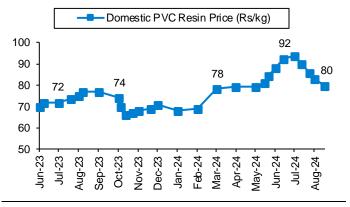
Source: Ministry of Commerce and Industry, PL

Exhibit 6: CPVC import realization (Rs per Kg)



Source: Ministry of Commerce and Industry, PL

Exhibit 7: PVC resin domestic prices (Rs per Kg)



Source: Company, PL



Exhibit 8: CPVC resin and Compound Duty

Description of Goods	Country of Origin	Country Of Export	Producer	Specification	Amount (USD/MT)
Chlorinated Polyvinyl Chloride	China PR	Any Country including China PR	Any	CPVC resin	790
(CPVC)- whether or not further processed ino compound	China PR	Any Country including China PR	Any	CPVC Compound	605
	Any Country other than China PR & Korea RP	China PR	Any	CPVC resin	790
	Any Country other than China PR & Korea RP	China PR	Any	Any CPVC Compound	
	Korea RP	Any Country including Korea RP	Hanwha Solutions Corporation	CPVC resin	593
	Korea RP	Any Country including Korea RP			792
	Korea RP	Any Country including Korea RP	Any Producer other than mentioned above	CPVC resin	593
	Korea RP	Any Country including Korea RP	Any Producer other than mentioned above	CPVC Compound	792
	Any Country other than China PR & Korea RP	Korea RP	Any	CPVC resin	593
	Any Country other than China PR & Korea RP	Korea RP	Any	CPVC Compound	792

Source: Company, PL



Exhibit 9: Valuation Summary

Company Names	S/C Rating	Rating CMP (Rs)	TP (Rs)	МСар		Sales (F	Rs bn)		E	BITDA (Rs bn)			PAT (R	s bn)			EPS (Rs)			RoE ((%)			PE ((x)	
Company Names				(Rs)	(Rs) ((Rs bn)	FY23	FY24	FY25E	FY26E	FY23	FY24 F	Y25E I	FY26E	FY23	FY24 F	Y25E F	Y26E	FY23	FY24	FY25E	FY26E	FY23	FY24 I	Y25E F	Y26E	FY23	FY24
Astral Ltd.	C HOLD	1,946	2,225	523.6	515.9	56.4	66.6	82.1	8.1	9.2	11.1	14.0	4.6	5.5	6.8	9.2	17.0	20.3	25.2	34.2	17.2	17.5	19.0	21.3	114.2	96.0	77.2	56.9
Century Plyboard (I)	C HOLD	755	714	168.0	36.5	38.9	44.8	51.8	5.6	5.3	6.0	7.3	3.8	3.4	3.4	4.2	17.2	15.2	15.2	18.8	22.1	16.4	14.4	15.6	43.8	49.8	49.6	40.2
Cera Sanitaryware	C HOLD	9,741	9,872	126.7	18.1	18.8	19.6	22.6	3.0	3.0	3.1	3.7	2.2	2.4	2.5	3.0	166.1	184.3	191.5	226.9	19.8	19.0	17.8	19.0	58.6	52.8	50.9	42.9
Finolex Industries	C HOLD	288	321	178.1	44.0	43.2	49.9	57.0	2.9	5.8	7.3	8.6	2.3	4.7	5.9	7.2	3.8	7.7	9.5	11.7	5.3	9.0	9.9	11.2	76.1	37.6	30.2	24.7
Greenpanel Industries	C Acc	382	390	46.9	17.8	15.7	16.6	20.3	4.2	2.5	2.5	3.4	2.5	1.4	1.4	2.0	20.4	11.6	11.3	16.6	23.3	11.4	10.2	13.6	18.7	32.8	33.7	23.0
Kajaria Ceramics	C HOLD	1,343	1,488	214.0	43.8	45.8	51.3	58.1	5.9	7.0	8.0	9.3	3.4	4.3	5.0	5.9	21.6	27.1	31.5	37.2	15.5	17.5	17.9	18.5	62.1	49.5	42.6	36.1
Supreme Industries	C HOLD	5,506	6,069	699.6	92.0	101.3	121.8	141.1	12.0	15.5	18.9	22.6	8.7	10.7	13.1	15.4	68.1	84.2	102.7	121.3	21.0	22.5	23.3	23.2	80.8	65.4	53.6	45.4

Source: Company, PL Acc=Accumulate / S=Standalone / C=Consolidated



Analyst Coverage Universe

Sr. No.	Company Name	Rating	TP (Rs)	Share Price (Rs)
1	Astral Ltd.	Hold	2,225	2,031
2	Bajaj Electricals	Hold	941	966
3	Century Plyboard (I)	Hold	714	707
4	Cera Sanitaryware	Hold	9,872	9,880
5	Crompton Greaves Consumer Electricals	Accumulate	476	451
6	Finolex Industries	Hold	321	328
7	Greenpanel Industries	Accumulate	390	356
8	Havells India	Accumulate	1,976	1,863
9	Kajaria Ceramics	Hold	1,488	1,468
10	KEI Industries	Hold	4,688	4,307
11	Polycab India	BUY	7,788	6,336
12	R R Kabel	BUY	2,066	1,796
13	Supreme Industries	Hold	6,069	5,694
14	Voltas	Hold	1,598	1,535

PL's Recommendation Nomenclature

 Buy
 : > 15%

 Accumulate
 : 5% to 15%

 Hold
 : +5% to -5%

 Reduce
 : -5% to -15%

 Sell
 : < -15%</td>

Not Rated (NR) : No specific call on the stock Under Review (UR) : Rating likely to change shortly



ANALYST CERTIFICATION

(Indian Clients)

We/l Mr. Praveen Sahay- MBA Finance, Mr. Rahul Shah- MBA Finance Research Analysts, authors and the names subscribed to this report, hereby certify that all of the views expressed in this research report accurately reflect our views about the subject issuer(s) or securities. We also certify that no part of our compensation was, is, or will be directly or indirectly related to the specific recommendation(s) or view(s) in this report.

(US Clients)

The research analysts, with respect to each issuer and its securities covered by them in this research report, certify that: All of the views expressed in this research report accurately reflect his or her or their personal views about all of the issuers and their securities; and No part of his or her or their compensation was, is or will be directly related to the specific recommendation or views expressed in this research report.

DISCLAIMER

Indian Clients

Prabhudas Lilladher Pvt. Ltd, Mumbai, India (hereinafter referred to as "PL") is engaged in the business of Stock Broking, Portfolio Manager, Depository Participant and distribution for third party financial products. PL is a subsidiary of Prabhudas Lilladher Advisory Services Pvt Ltd. which has its various subsidiaries engaged in business of commodity broking, investment banking, financial services (margin funding) and distribution of third party financial/other products, details in respect of which are available at www.plindia.com.

This document has been prepared by the Research Division of PL and is meant for use by the recipient only as information and is not for circulation. This document is not to be reported or copied or made available to others without prior permission of PL. It should not be considered or taken as an offer to sell or a solicitation to buy or sell any security.

The information contained in this report has been obtained from sources that are considered to be reliable. However, PL has not independently verified the accuracy or completeness of the same. Neither PL nor any of its affiliates, its directors or its employees accepts any responsibility of whatsoever nature for the information, statements and opinion given, made available or expressed herein or for any omission therein.

Recipients of this report should be aware that past performance is not necessarily a guide to future performance and value of investments can go down as well. The suitability or otherwise of any investments will depend upon the recipient's particular circumstances and, in case of doubt, advice should be sought from an independent expert/advisor.

Either PL or its affiliates or its directors or its employees or its representatives or its clients or their relatives may have position(s), make market, act as principal or engage in transactions of securities of companies referred to in this report and they may have used the research material prior to publication.

PL may from time to time solicit or perform investment banking or other services for any company mentioned in this document.

PL is a registered with SEBI under the SEBI (Research Analysts) Regulation, 2014 and having registration number INH000000271.

PL submits that no material disciplinary action has been taken on us by any Regulatory Authority impacting Equity Research Analysis activities.

PL or its research analysts or its associates or his relatives do not have any financial interest in the subject company.

PL or its research analysts or its associates or his relatives do not have actual/beneficial ownership of one per cent or more securities of the subject company at the end of the month immediately preceding the date of publication of the research report.

PL or its research analysts or its associates or his relatives do not have any material conflict of interest at the time of publication of the research report.

PL or its associates might have received compensation from the subject company in the past twelve months.

PL or its associates might have managed or co-managed public offering of securities for the subject company in the past twelve months or mandated by the subject company for any other assignment in the past twelve months.

PL or its associates might have received any compensation for investment banking or merchant banking or brokerage services from the subject company in the past twelve months.

PL or its associates might have received any compensation for products or services other than investment banking or merchant banking or brokerage services from the subject company in the past twelve months

PL or its associates might have received any compensation or other benefits from the subject company or third party in connection with the research report.

PL encourages independence in research report preparation and strives to minimize conflict in preparation of research report. PL or its analysts did not receive any compensation or other benefits from the subject Company or third party in connection with the preparation of the research report. PL or its Research Analysts do not have any material conflict of interest at the time of publication of this report.

It is confirmed that Mr. Praveen Sahay- MBA Finance, Mr. Rahul Shah- MBA Finance Research Analysts of this report have not received any compensation from the companies mentioned in the report in the preceding twelve months

Compensation of our Research Analysts is not based on any specific merchant banking, investment banking or brokerage service transactions.

The Research analysts for this report certifies that all of the views expressed in this report accurately reflect his or her personal views about the subject company or companies and its or their securities, and no part of his or her compensation was, is or will be, directly or indirectly related to specific recommendations or views expressed in this report.

The research analysts for this report has not served as an officer, director or employee of the subject company PL or its research analysts have not engaged in market making activity for the subject company.

Our sales people, traders, and other professionals or affiliates may provide oral or written market commentary or trading strategies to our clients that reflect opinions that are contrary to the opinions expressed herein, and our proprietary trading and investing businesses may make investment decisions that are inconsistent with the recommendations expressed herein. In reviewing these materials, you should be aware that any or all of the foregoing, among other things, may give rise to real or potential conflicts of interest.

PL and its associates, their directors and employees may (a) from time to time, have a long or short position in, and buy or sell the securities of the subject company or (b) be engaged in any other transaction involving such securities and earn brokerage or other compensation or act as a market maker in the financial instruments of the subject company or act as an advisor or lender/borrower to the subject company or may have any other potential conflict of interests with respect to any recommendation and other related information and opinions.

US Clients

This research report is a product of Prabhudas Lilladher Pvt. Ltd., which is the employer of the research analyst(s) who has prepared the research report. The research analyst(s) preparing the research report is/are resident outside the United States (U.S.) and are not associated persons of any U.S. regulated broker-dealer and therefore the analyst(s) is/are not subject to supervision by a U.S. broker-dealer, and is/are not required to satisfy the regulatory licensing requirements of FINRA or required to otherwise comply with U.S. rules or regulations regarding, among other things, communications with a subject company, public appearances and trading securities held by a research analyst account.

This report is intended for distribution by Prabhudas Lilladher Pvt. Ltd. only to "Major Institutional Investors" as defined by Rule 15a-6(b)(4) of the U.S. Securities and Exchange Act, 1934 (the Exchange Act) and interpretations thereof by U.S. Securities and Exchange Commission (SEC) in reliance on Rule 15a 6(a)(2). If the recipient of this report is not a Major Institutional Investor as specified above, then it should not act upon this report and return the same to the sender. Further, this report may not be copied, duplicated and/or transmitted onward to any U.S. person, which is not the Major Institutional Investor.

In reliance on the exemption from registration provided by Rule 15a-6 of the Exchange Act and interpretations thereof by the SEC in order to conduct certain business with Major Institutional Investors, Prabhudas Lilladher Pvt. Ltd. has entered into an agreement with a U.S. registered broker-dealer, Marco Polo Securities Inc. ("Marco Polo").

Transactions in securities discussed in this research report should be effected through Marco Polo or another U.S. registered broker dealer.

Prabhudas Lilladher Pvt. Ltd.

3rd Floor, Sadhana House, 570, P. B. Marg, Worli, Mumbai-400 018, India | Tel: (91 22) 6632 2222 Fax: (91 22) 6632 2209 www.plindia.com